
This page must be deleted before submitting

PRODUCT SETUP FACT SHEET



EZY Tube Fabric Display

EZY Tube fabric display - POS

GENERIC FACTS:

- Convert all text to outlines
- File provided in CMYK only
- Our recommended rich black break down in
- 40%C, 40%M, 40%Y, and 100%K
 Supplied as processed (DDE)
 - Supplied as press ready PDF

WHAT IS BLEED?

When designing for print it is important to remember that it can be difficult to trim a job right on the edge of a design. In order to achieve the best result possible, you will need to extend your design past the trim lines, so the design can easily be cut down to size. The area that extends past your trim lines is called 'bleed'. In order to get the best results when designing for print, it's important to ensure your artwork always extends past the trim lines.



IMPORTANT DESIGN NOTES:

- As per industry standard colours may vary up to 5%
- For the best colour accuracy please refer to a Pantone colour guide and not your screen.

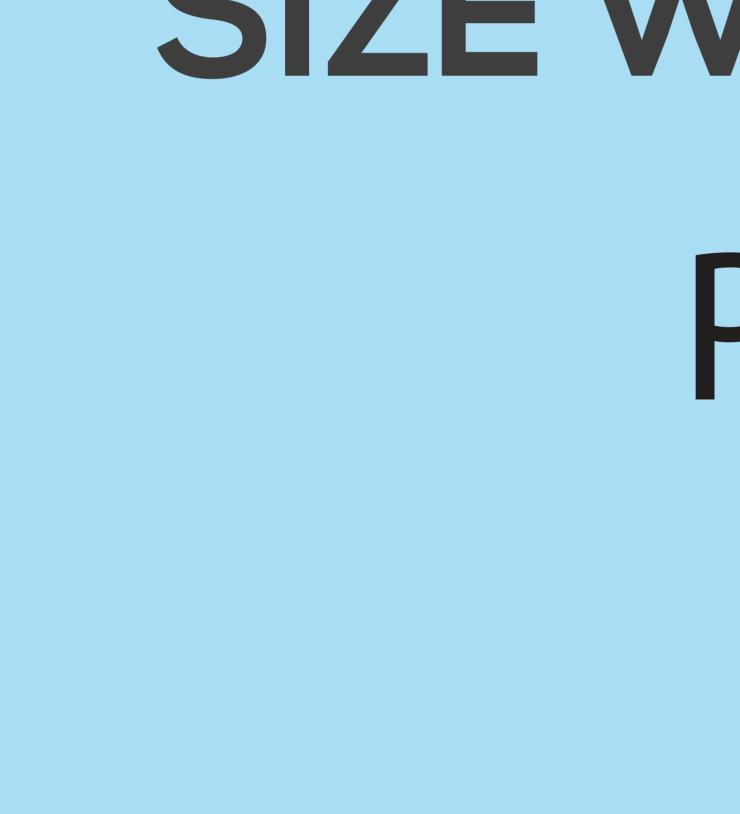
PRODUCT SPECIFICS:

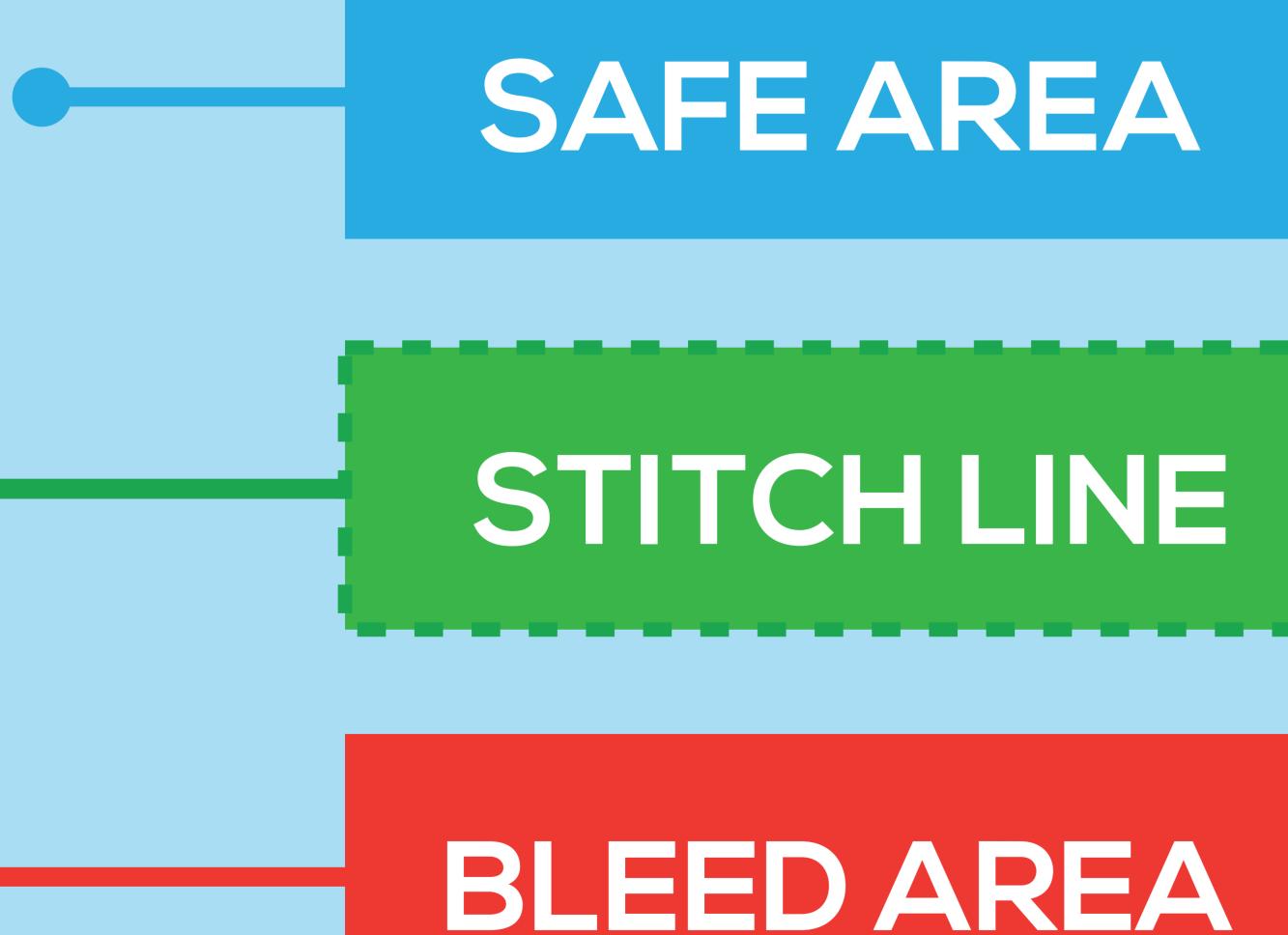
- Artwork size: Large 1556mm x 1490mm (WxH)
- Total size with bleed: Large 1600mm x 1550mm (WxH)
- Template ratio 1:1
- Image resolutions must be 150dpi
- All images must be embedded and final artwork flattened
- Frame: When assembled the display stands 1500mm high x 1500 wide
 Base plate = 1565mm long and 250mm wide





1556 mm 1600 mm





SIZE: 1556x1490 mm (W x H) **SIZE WITH BLEED:** 1600x1550 mm (W x H) Please delete this layer before sending back to us.



Artwork will be trimmed here.

Extend your artwork to the edge of this area. Text and Images on this red shaded area will be trimmed

